



Patient Safety Innovations



A Sharper View of Patient Safety

Safer, Faster, More Thorough Laparoscope Cleaning and Defogging

Easily placed on any sterile field for streamlined cleaning exchanges. Can be connected directly to 5mm and 12mm trocars.

Eliminate the need to pass instruments to-and-from the surgical site, reducing SSI risk and improving surgical efficiency.

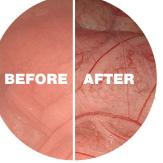


On/Off switch allows battery life to be synced with delayed cases; minimizing the need for multiple units per procedure.

Thick, scratchfree cleaning material protects sensitive, costly laparoscope lenses.


Better Visualization

More effective cleaning and defogging for improved, longer-lasting visibility.



Perfect Temperature

Safe for use with modern, robotic laparoscopes. Thermostatically-maintained temperatures extend battery life and improve performance.



Eco-Friendly

Environmentally friendly, compact design. Up to 65% less packaging by weight. Easily removable batteries for recycling.



The Total Package

Every detail considered. Everything included. Unique Trocar Swabs eliminate retained-instrument risk. Extras just in case.



#30977

U.S. Patents: 10,080,488; 10,575,722; 10,881,284; 10,939,812 Additional patents pending

TRENDELENBURG

The Pink Pad[®] Advanced Trendelenburg Positioning System

Patent No. 8,464,720; 8,511,314; 9,161,876; 9,750,656; 9,782,287; 9,931,262; 9,949,883; 10,045,902; 10,285,890; 10,324,050 EP 2 802 305 B1

Maximize Safety in Trendelenburg

The Pink Pad Trendelenburg Positioning System is an innovative, patented, clinicallypreferred solution for increasing patient safety in Trendelenburg—preventing unwanted patient movement, while protecting nerves and skin against Hospital Acquired Pressure Injuries (HAPIs).



#40595

Safely Prevents Patient Sliding

Overcome the positioning challenges of steep Trendelenburg; even with heavy, high-BMI patients.



Utmost Protection Against HAPIs

Patented, immersive, enveloping materials are breathable, soft, moisture-wicking and insulative.





Proven Pressure Reduction

In a recent study, subjects ranging from 16-54 BMI (35.5 BMI avg.), saw an average peak-pressure reduction of **43%** on the Pink Pad.

Material Difference

Clinical leaders in the world's top hospitals trust the Pink Pad's unique, HAPI-reducing material to maximize patient safety in steep Trendelenburg



Significant Time Savings

Setup time under one minute could save your hospital up to \$1,900 per procedure (OR time valued at \$100/ minute)

The Pink Reverse-T Kit[™]



Optional One-Step™ Arm Protectors Available (#40433)

Multiple Pink Pad Configurations Available

Safely Prevent Sliding

An innovative seat contour made of high-density, supportive material ensures anatomically correct positioning, while skin-friendly DermaProx Pink[™] safely prevents unwanted movement in Reverse-T.

Reduce Risk of HAPIs

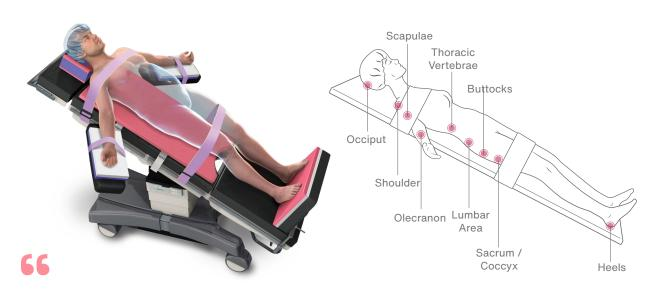
Unique, patented materials provide complete protection against HAPIs; minimizing nonreimbursable care costs by avoiding preventable injuries and CMS Never-Events.

Complete Coverage for Every Patient

The Reverse-T Kit requires less than one minute to set up, while a single-use design minimizes crosscontamination risk and improves OR turnover times. Also Available

Also Available Separately: Reverse-T Footboard Pad (20"x12"x2")

U.S. Patents: 8,464,720; 8,511,314; 9,161,876; 9,750,656; 9,782,287; 9,931,262; 9,949,883; 10,045,902; 10,285,890; 10,324,050 European Patent: EP 2 802 305 B1 Additional Patents Pending



With patients weighing 450lbs or more, and BMIs in excess of 65, safe positioning can be a real challenge. Xodus Medical's Pink Reverse-T Kit not only prevented our patients from sliding, but did so safely.

- Alicia C, RN, BSN, Surgical Services Manager, Hartford, KY



Popular Configuration (#40640) Includes:

- 1 Pink Pad Reverse Trendelenburg Pad
 w/ Posterior Support Contour
- Large Armboards (Pair) with DermaProx[™]
- 1 Lift Sheet
- 2 Sets of Skin-Friendly Body Straps
- Single Use Adult Head Positioner
- #40548 Reverse-T Footboard Pad (20"x12"x2")



Popular Configuration (#40643) Includes:

- 1 Pink Pad XL
- Large Armboards (Pair) with DermaProx™
- 1 Lift Sheet
- 2 Sets of Skin-Friendly Body Straps
- Single Use Adult Head Positioner
- #40548 Reverse-T Footboard Pad (20"x12"x2")

Surgical BackPacks

Safe Spinal Table Positioning

- Improve HAPI protection with DermaProx[™]; a unique, skin-friendly material that provides a soft, breathable, immersive, enveloping and moisture-wicking interface between the patient and the surgical table
- Enhance pressure distribution on high-risk patient areas and bony prominences

(Includes Four (4) Skin-Friendly Iliac/ Torso Covers)

- Maximize patient safety while minimizing non-reimbursed care costs; avoid preventable injuries and CMS Never-Events
- Achieve a precise fit for your specific equipment
 with customizable kits
 #SPK10113

Maximize Skin Protection with DermaProx[™]Iliac and Torso Lift Covers

ProneSafe[™]

Maximize Patient Safety in Prone Positioning #40599

Patent No. 8,464,720; 8,511,314; 9,161,876; 9,750,656; 9,782,287; 9,931,262; 9,949,883; 10,045,902; 10,285,890; 10,324,050 EP 2 802 305 B1

"The Xodus products have greatly decreased skin redness and breakdown on the chin and bony prominences during long spinal cases. I have greater peace of mind using these products knowing that our patients are safe and better protected."

– Mary Ann Pruskowski, RN, BSN, BSHA, CNOR, Neuro

#SPK10186

The Pink Hip Kit[™]

Postless Positioning System



#72205286 Exclusively distributed by Smith+Nephew

Patent No. 8,464,720; 8,511,314; 9,161,876; 9,750,656; 9,782,287; 9,931,262; 9,949,883 10,045,902; 10,285,890; 10,324,050 EP; 2 802 305 B1

Patient Safety Advantages

- Significantly reduces risk of HAPI formation
- Postless approach requires shorter traction time, makes distraction easier, and improves C-arm visualization to allow for a more complete dynamic exam
- Significantly reduces post-operative pain and recovery times

#HIP40615H

- Requires no change to surgical technique
- Allows for a greater range of motion during surgery, making complex procedures easier
- Kits available for various tables

"The nice thing with a postless system is that it truly prevents skin and nerve damage to the perineum. Hip Arthroscopy typically takes from 1-2 hours to perform, and a large amount of pressure is applied to the perineum area. That pressure can be associated with skin injury and nerve injury in as many as 30-35% of cases. If you can eliminate the post, you can actually reduce that complication rate to 0%.

- Joshua D. Harris, MD, Associate Professor of Ortho Surgery, Houston, TX

Eliminate Nerve
InjurySafely and
effectively position
patients without the
need for a perineal
postProtection from
Head to ToeMaximize traction
as well as protection
against HAPIs with
Hip Arthroscopy
Boot linersDD

The Pink Lat Pack[™] A New Standard for Safe, Effective, and Efficient Lateral Positioning

Adjustable Lateral Headrest Skin-friendly materials, adjustable height, and an ergonomic design make this the ideal lateral headrest Multi-Angle Wedge 35°, 55°, and 90° inclination options optimize positioning for every patient and procedure

#LPK10005

Patent No. 8,464,720; 8,511,314; 9,161,876; 9,750,656; 9,782,287; 9,931,262; 9,949,883; 10,045,902; 10,285,890; 10,324,050 EP 2 802 305 B1



Safety Maximized

Increase patient safety with DermaProx[™] and DermaProx Pink[™]: breathable, moisturewicking materials that gently immerse and envelop areas prone to pressure injury.



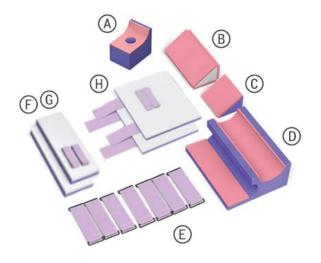
Standard of Care Emphasized

No customization required. Regardless of weight or BMI; The Pink Lat Pack[™] provides a safe, consistent standard of care for every patient, in every procedure, every time.



Efficiency Optimized

In clinical trials, an average of 15-20 minutes were saved during setup. When necessary, The Pink Lat Pack[™] makes repositioning faster, safer, and easier.

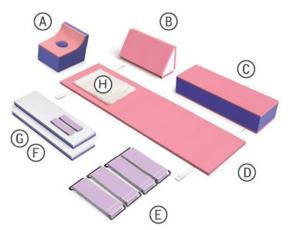


Savatta Pink Lat Pack[™] #LPK10004:

- (A) Adjustable Lateral Headrest (1)
- (B) Multi-Angle Body Wedge (1)
- (C) Small Body Wedge (1)
- (D) Lateral Leg Positioner (Savatta Style) (1)
- (E) Skin-Friendly Body Straps (7)
- (F) Armboard Pads with DermaProx[™] (1pr)
- (G) Skin-Friendly Armboard Straps (1pr)
- (H) One-Step[™] Arm Protectors with DermaProx[™] (1pr)

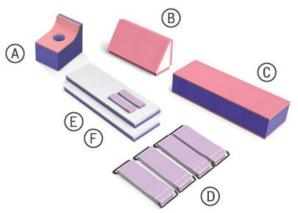
"Prior to working with Xodus Medical, a solution for lateral positioning that was both safe and efficient simply did not exist. The Pink Lat Pack combines skin-friendly materials with smart configurations to ensure a consistent standard of care. They save our OR a significant amount of time, especially during setup. Most importantly, the safety of our patients is better than ever."

> Dr. Domenico Savatta, MD Chief of Minimally Invasive & Robotic Adult Urologic Surgery New Jersey



Standard Pink Lat Pack[™] #LPK10005:

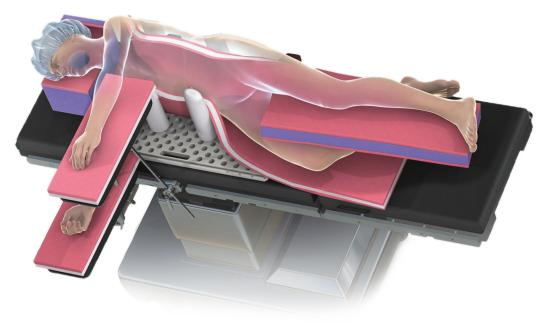
- (A) Adjustable Lateral Headrest (1)
- (B) Multi-Angle Body Wedge (1)
- (C) Intra Leg Positioner (1)
- (D) Pink Pad EXT™ (1)
- (E) Skin-Friendly Body Straps (4)
- (F) Armboard Pads with DermaProx[™] (1pr)
- (G) Skin-Friendly Armboard Straps (1pr)
- (H) Lift Sheet (1)



Modified Pink Lat Pack[™] #LPK10006:

- (A) Adjustable Lateral Headrest (1)
- (B) Multi-Angle Body Wedge (1)
- (C) Intra Leg Positioner (1)
- (D) Skin-Friendly Body Straps (4)
- (E) Armboard Pads with DermaProx[™] (1pr)
- (F) Skin-Friendly Armboard Straps (1pr)

The Pink Peg Board Kit[™]

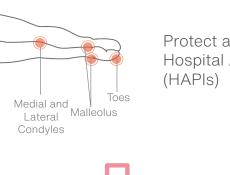


- A new standard for safe, effective and efficient lateral positioning.
- DermaProx[™] materials are immersive, enveloping, soft, breathable, and help maximize positioning security.
- Help prevent Hospital Acquired Pressure Injuries (HAPIs).
- Ultra-supportive cores distribute pressure over the most challenging positioning surfaces.



Unique, layered positioners combine skin-friendly DermaProx[™] with ultra supportive, high density cores; optimally balancing HAPI reducing characteristics including pressure distribution and breathability.





Protect areas at heightened risk for Hospital Acquired Pressure Injuries (HAPIs)



Head _____ Acromion

Process



Reduce set up time, cost, and eliminate crosscontamination risks.

Setup time: less than one minute.



Eliminate the need for custom, off-label positioning solutions.

Our Most Popular Configuration (#40560) Includes:

Hips

- DermaProx Pink[™] Armboard Protectors w/ Straps
- DermaProx Pink™ Peg Board Pad
- Peg Board Adjustable Lateral Headrest
- Universal DermaProx[™] Peg Covers (4)

Helpful Accessories Sold Separately:

- #40945 3" Intra-Leg Positioner (shown at right)
- Pink Dual Layer Pads (additional protection for legs,
- feet, etc)
 - **#40771** (15" x 11" x 1")
 - **#40772** (8" × 11" × 1")
- PinkProtect Pink Arcs (Axillary Rolls)
 - #40544 PinkProtect Standard Pink Arc (9" x 8" x 4")
 - **#40524** PinkProtect Medium Pink Arc (16" x 6" x 4")
- #40549 Universal DermaProx™ Peg Covers

PinkProtect Kits[™] Pressure Injury Prevention for Prolonged Patient Positioning



Patent No. 8,464,720; 8,511,314; 9,161,876; 9,750,656; 9,782,287; 9,931,262; 9,949,883; 10,045,902; 10,285,890; 10,324,050 EP 2 802 305 B1

- Featuring DermaProx Pink[™] an immersive, enveloping, breathable and moisturewicking material for the utmost protection against Hospital Acquired Pressure Injuries (HAPIs)
- Multiple materials with varying densities to deliver optimal pressure distribution
- Proven, skin-friendly positioners designed to improve patient safety throughout prolonged surgical procedures
- Unique designs tailored to the specific requirements of OR patient positioning

More Options Available at xodusmedical.com/



#40499 PinkProtect[™] Prone Wedge







#40547 Dual Layer Arm Board Pads w/ Straps

GENERAL

Safer Single-Use Positioning

#40404 Slotted Head Positioner

 Provides anatomically correct positioning of the head and neck

#40409 Abduction Pillow

- Promotes proper positioning for optimal healing after surgery
- Concave sides and skin-friendly straps allow for a safe and secure fit

#40411 Ulnar Nerve Protector


 Protects Ulnar Nerve from pressure related complications #40412 Heel Protector

 Protects Plantar Nerve

DermaProx" Pads

A Necessity for Every Pressure Injury Prevention Program

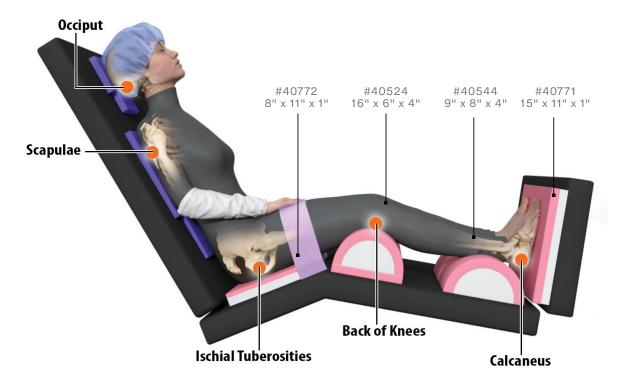
- Meets recommendations set forth by the AORN Tool Kit for the Prevention of Perioperative Pressure Injury
- Breathable, moisture-wicking, pressure-distributing material helps prevent HAPI occurrence
- Protects skin without the use of sticky adhesives; the removal of which may cause skin tears



Product #	Dimensions
(A) 40527	11" × 8" × 0.5"
(B) 40528	11" × 15" × 0.5"
(C) 40529	11" x 15" x 1"
(D) 40514	22" x 14" x 0.5"

Shoulder Surgery Positioning Solutions

Complete Solutions for Proper, Safe Patient Positioning on a Multitude of Surgical Tables and Chairs



Enhanced Patient Safety For Your Preferred Positioning Technique



#40763 Beach Chair Head Restraint with DermaProx[™]



#40762 Two-Piece Beach Chair Head Wrap with DermaProx[™]



#90403 Shoulder Arthroscopy Kit

Anesthesia Positioning Solutions

Provide anatomical support and complete protection against Hospital Acquired Pressure Injuries (HAPIs), while optimizing airway management



40445

Prone Headrest with DermaProx Pink™ Top



40521 Prone Headrest with DermaProx Pink[™] Top & Bottom



40770 Side-Prone Headrest with DermaProx Pink[™]



40471 Lateral Headrest with Adjustable Heights & DermaProx Pink[™] Top



40519 Cradle Headrest with DermaProx Pink[™] Top



40541 Low Profile Cradle Headrest with DermaProx Pink[™] Top



NS30430 Nasotracheal Tube

Immobilizer

(NTI)



40518 Supine Headrest



40466 Ocular Headrest with Disposable Cover



40436 Vitrectomy Head Pillow



40599 ProneSafe Headrest (Large) 40699 (Pediatric)



40448 7" Headrest with DermaProx™ Top

40468 (Pediatric)


The Camel[™]Line of Floor Protection

Solutions for Maintaining Clean, Dry Hospital Floors

Absorbent Mat

Non-Slip Backing

Fluid-Proof Poly Barrier (non-slip versions)



- · Keeps hospital floors clean, dry, and safe
- Single-use helps infection control and reduces cross-contamination risk
- Saves money reduces turnover time
- Available in different sizes and absorbency levels
- Prevents fluid from reaching floors, while non-slip backings keep pads securely in place



Non-Drip Disposal

The Sahara mat features a polymer material that enhances absorption and prevents fluids from dripping.



Advanced Fluid Retention Technology

Fluid-absorbing polymer traps liquid for easy and convenient clean up.

The Gobi Standard Absorbent Mat

Mer Mer Mer	Prod #	Size
Mener Mener Mener	80510	24" x 32"
then the the	80520	32" x 40"
Mar Min Min		
Aline Aline Aline		
Ofer Ofer Ofer		

The Mojave Ultra Absorbent Mat

Men Men Men	Prod #	Size
Alex Alex Alex	80512	24" x 32"
Mary Mary Mary	80522	32" x 40"
Mar Mar Mar	80526	32" x 56"
Alex Alex Alex	80524	48" x 80"
Men Men Men	80525	48" x 80"
		-w/Cutout

The Sahara Max Absorbent Mat

After After After	Prod #	Size
Africa Africa Africa	80532	24" x 32"
Mer Mer Mer	80531	32" x 40"
Ofen Afen Afen	80530	32" x 56"
Alex Alex Alex		
Man Man Man		

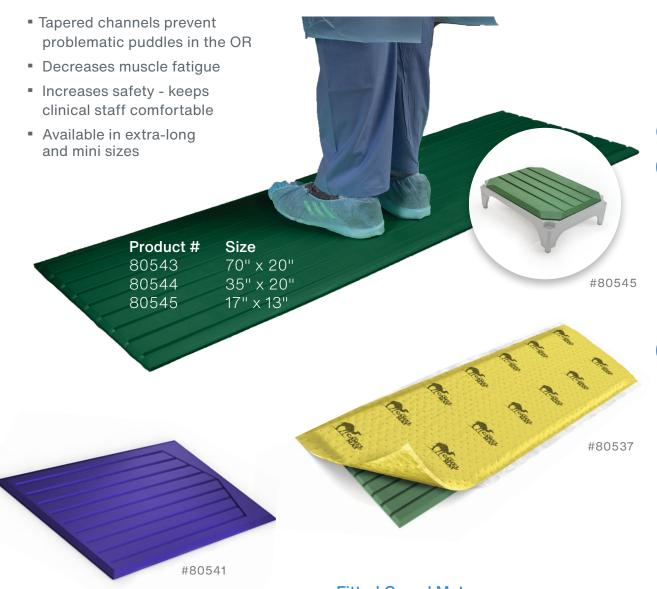
Camel® Cord Cover

Two peel strips on the back reveal residue-free adhesive that secures the cover to the floor. This feature safely secures cords and decreases the risk of trips and falls. Available in two sizes.



The Soft Step[™] Line of Floor Mats

Increasing Safety and Comfort for Hospital Staff



"Prolonged standing during surgical procedures poses a high risk of causing musculoskeletal disorders, including back, leg, and foot pain, which can be chronic or acute in nature."

– AORN Journal. June, 2011


Fitted Camel Mat

Extend the usable life of Soft Step mats by incorporating singleuse, absorbent covers.

 Available in two sizes: #80536 - 39" x 24" #80537 - 74" x 24"

Laparoscopic Electrodes

- PTFE coating reduces eschar buildup and easily wipes clean with a sterile sponge, saving valuable OR time
- Insulation is both high-heat and chemical resistant
- Fully-insulated shafts are individually tested, reducing the risk of stray current or unwanted burns



Pencils & Tips for Open Procedures

- Superior non-stick coating reduces eschar buildup
- Easy to clean with only a damp sponge, saving valuable OR time
- Performance is exceptional at lower power settings, helping to minimize thermal necrosis risk
- Greater precision throughout procedures
- Available with PTFE coated, tungsten, or stainless steel tip styles
- Visit xodusmedical.com for an array of options

Rocker Pencil with Electrode


2.5 cm Tungsten Micro-Needle #20072

3 cm Tungsten Micro-Needle #20070

Button Pencil with Electrode

4 cm Tungsten Micro-Needle #20102

Operating Room Essentials



Magnetic Transfer Drapes

- Keep instruments within reach
- Facilitate hands-free transfers



Medication Labels

- Prevent medication errors
- Water-proof, synthetic, non-smearing, customizable



Needle Counters CE 0459

- Increase sharps safety
- Many styles available

Surgical Site Markers CE 0459

- Dual-Tip
- Regular/Fine Tip
- Correct Site
- CHG Resistant
 Ink





Room Turnover Kits

- Reduces risk of cross-contamination and frequency of HAIs
- Increases efficiency by reducing set up/clean up time



Light Handle Covers Od 59

- Both rigid and flexible styles available



Emesis Bags

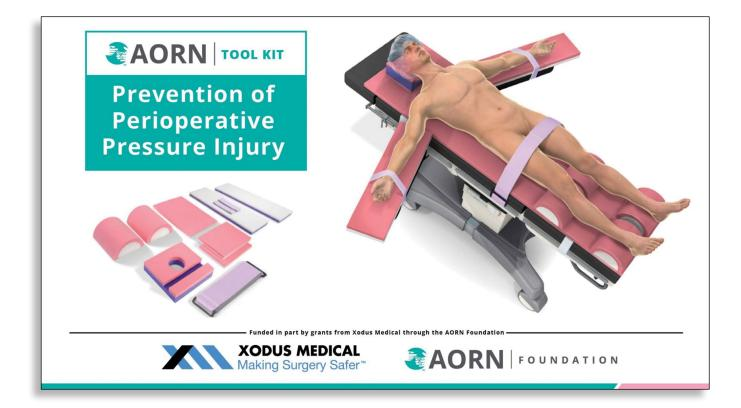
- Eliminates exposure to emesis
- Increases infection control
- Biodegradable





Corner Protectors

 Eliminate unnecessary costs associated with contaminated surgical trays, double-wrapping, etc. #40461-#40463



T: +44 (0) 1926 895089 E: customerservice@novus-med.com W: novus-med.com





© 2023 novus med. All rights reserved. Company Registration: 10242963